

# **Prostate Health**

July 2012



## Objectives:

 You will know more about the prostate.



- You will know the risk factors of prostate cancer.
- You will know how prostate cancer is diagnosed.
- You will know how prostate cancer is treated.



## MEN!

- Have a lower life expectancy.
- Avail of medical services less.
- Delay getting help when sick.
- Not comfortable talking about their illness.

Have a prostate.





## Facts:

- Prostate cancer is the most frequently diagnosed cancer in Canadian men.
- 1 in 7men will develop prostate cancer during their life.
- In 2012 it is estimated that 26,500 Canadian men will be diagnosed with prostate cancer and 4000 will die.
- In NL it is estimated that 490 new cases of prostate cancer will be diagnosed in 2012 and approximately 70 will die.

## Cause of Prostate Cancer:

- Unknown.
- Cancer cells in the prostate are stimulated by the male hormone testosterone.
- Evidence suggests that diet may play an important role.
- In some men cancer grows slowly, in others more rapidly.
- Risk increases with age, with more than 80% of cases diagnosed over the age of 65.



## **Risk Factors:**

- Increase with age.
- Greater risk for certain racial groups (African-Canadians).
- Family history: greater risk for a man whose father or brother had or has prostate cancer.
- High fat diet.







## The Prostate Gland:

Male sex gland - size of a walnut (1 inch in diameter).

 Helps make the semen that carries the sperm from the testicles.

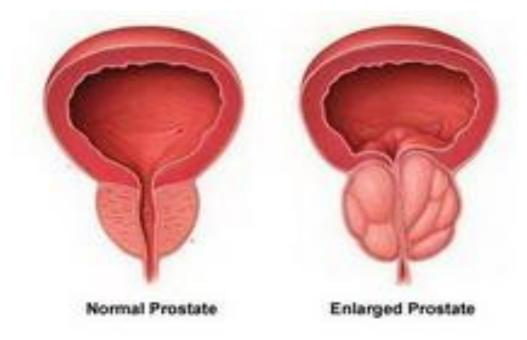


 Wrapped around the urethra (tube that carries urine from the bladder).



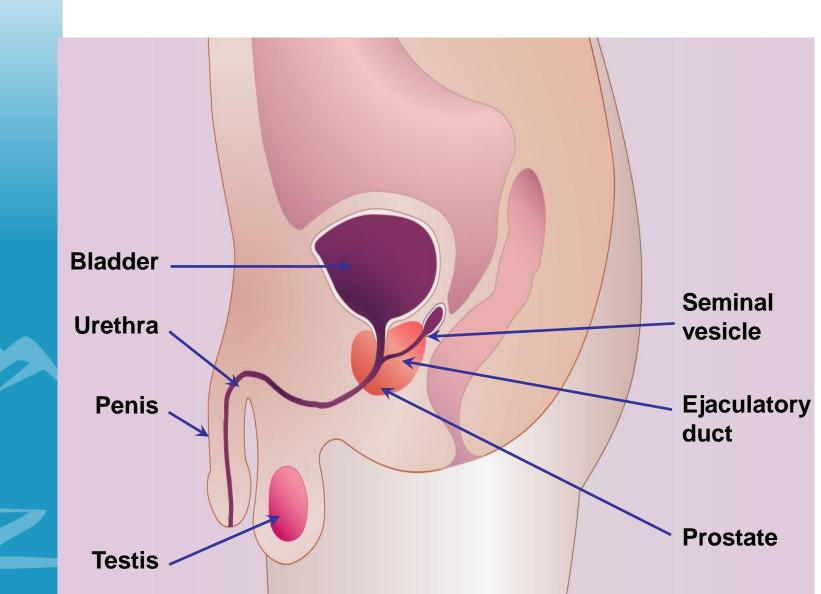
# Symptoms:

- There may be no symptoms.
- Hematuria (blood in urine).
- Difficulty urinating, frequency, burning (may be other causes).



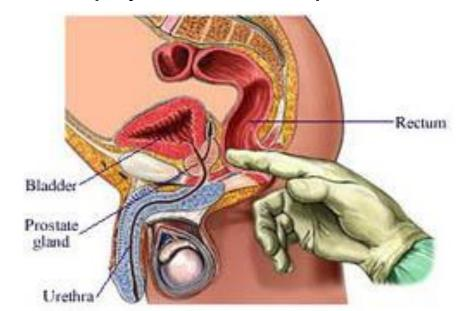


# Male Reproductive System



# Diagnosis:

- Doctor performs a Digital Rectal Examination (DRE).
- Blood test: Prostate-Specific Antigen (PSA).
- If DRE or PSA test is positive then a transrectal ultrasound (TRUS) to verify the results.
- Needle biopsy: tissue sample.





# Additional Testing:

- Chest X-Ray
- Bone Scan
- CT Scan
- IVP (Intravenous Pyelogram)
- MRI



## **Treatment:**

#### Depends on several factors:

- How fast the cancer is growing
- How much it has spread
- Overall health

#### Includes:

- No treatment: watchful waiting
- Surgery
- Radiation therapy
- Hormone therapy
- Chemotherapy



## Summary:

- Prostate cancer is common among older men.
- If diagnosed early, prostate cancer can be treated effectively.
- Know the symptoms.
- Have routine digital rectal examinations as advised by your health care provider.
- If you have unusual symptoms, see your health care provider.







'Health promotion is the process of enabling people to increase control over and to improve their health'

www.westernhealth.nl.ca/getitchecked

